

09.10.15 Issue 1

# New piCO<sup>™</sup>, piCO<sup>baby™</sup> & Micro<sup>+™</sup> Smokerlyzer® No Calibration Rationale

Bedfont Scientific Ltd recommends that calibration is not required for the piCO, piCObaby and Micro+ Smokerlyzer products for a period of 5 years. Traditionally it was recommended that the devices were calibrated using disposable cylinders of calibration gas. However it was noted that many users globally were not following this guideline and Bedfont were in fact receiving a high percentage of units returned as faulty due to miss-calibration. An investigation was launched into this and the results showed that in the period of April 2010 – June 2012 an overwhelming 51% of all piCO+ repairs were attributed to miss-calibration of the devices. Annex a

Some reasons for this included:

- Non-Bedfont uncertified/inconsistent quality calibration gas
- Calibration gas running out during a calibration
- Zeroing the monitor whilst applying gas as opposed to fresh air
- The incorrect flow rate being used to calibrate

Having discovered the high percentage of devices that were ironically being made less accurate by failing the calibration, Bedfont embarked upon investigating the level of risk involved in not calibrating them.



The Sensors used in Bedfont Smokerlyzer devices have been rigorously tested and provide excellent accuracy at measuring the target gas, Carbon Monoxide (CO) to a level of less than 1ppm.

### **Cross-sensitivity**

The sensors have been specifically developed for accurate breath analysis and therefore have less than 6% cross-sensitivity to Hydrogen ( $H_2$ ).  $H_2$  is a highly abundant gas in the human body due to malabsorption of sugars in food, CO sensors confuse  $H_2$  for CO and therefore false higher readings can be produced. Therefore as the Bedfont devices have less than 6% cross-sensitivity to  $H_2$ , even a level of 50ppm  $H_2$  (which is very high) would increase the reading shown by less than 3ppm in the worst case. Some CO sensors can have much higher cross-sensitivity to  $H_2$  (10-40%) and this increases the risk of obtaining false positive readings as a result of high  $H_2$  levels on the patient's breath.

### Stability

As the devices are required for daily use in a number of settings it is sometimes very difficult to keep track of their maintenance. Therefore Bedfont has been working tirelessly to create the most stable product that does not require regular maintenance. This has resulted in a sensor that has less than 5% drift per annum. This is the main factor that dictates whether calibration is required and to put this into perspective in terms of risk:







Registered in: England and Wales. Registered No: 1289798



General globally accepted ppm value for smoker

Worst case non-smoker reading

Potential maximum sensor drift over 5 years

Worst case positive drift on worst case reading for

non-smoker (5<sup>th</sup> year)

Potential maximum H<sub>2</sub> cross-sensitivity

Worst case H<sub>2</sub> reading

3ppm 25%

 $3ppm \times 25\% = 0.75$  (**1ppm on device**)

6%

 $50ppm (H_2) \times 6\% = 3ppm (CO)$ 

Total worst case reading for a non-smoker 7ppm

Risk of a false negative reading:

General globally accepted ppm value for smoker

Worst case smoker reading

Potential maximum sensor drift over 5 years

Worst case negative drift on worst case reading for

smoker (5<sup>th</sup> year)

Potential maximum H<sub>2</sub> cross-sensitivity

Worst case H<sub>2</sub> reading

>10ppm<sup>1, 2, 3, 4 & 5</sup>

>10ppm<sup>1, 2, 3, 4 & 5</sup>

11ppm

25%

11ppm x 25% = 2.75 (-3ppm on device)

6%

 $50ppm (H_2) \times 6\% = 3ppm (CO)$ 

Total worst case reading for a smoker 11ppm

As you can see from both sets of results there is no risk of either false-positive readings or false-negative readings in the worst cases of drift combined  $H_2$  cross-sensitivity by not calibrating the devices for a period of 5 years. In reality this risk would be even lower due to the average performance of the sensor with regard to drift and  $H_2$  cross-sensitivity being better than the stated worst case performance figures.

### Conclusion

In conclusion Bedfont recommend not calibrating these devices as they will remain very accurate for the expected life of the device (5 years). Bedfont are so confident of this that a 5 year warranty is given with all Smokerlyzer products. Therefore the unit will not prompt for calibration, however should the user want to check the calibration or be instructed to calibrate the unit they can still do this by following the instructions in the product's manual.

The information in this document is accurate as of the date of publication and illustrates Bedfont Scientific Ltd's long serving commitment to product quality, ease of use and cost effectiveness.

## **Bibliography:**

- 1. Sato S et al, 2003: Optimal cutoff level of breath carbon monoxide for assessing smoking status in patients with asthma and COPD. <a href="http://www.ncbi.nlm.nih.gov/pubmed/14605044">http://www.ncbi.nlm.nih.gov/pubmed/14605044</a>
- Kendrick A. H. et al, 2010: EXHALED CARBON MONOXIDE DEVICES IN SMOKING CESSATION: PHYSIOLOGY, CONTROVERSIES AND EQUIPMENT. <a href="http://www.erscongress2010.org/uploads/Document/e1/WEB\_CHEMIN\_2567\_1194523664">http://www.erscongress2010.org/uploads/Document/e1/WEB\_CHEMIN\_2567\_1194523664</a>
  pdf

Registered in: England and Wales. Registered No: 1289798

- 3. Jarvis M. et al, 1987: Comparison of test used to distinguish smokers from <a href="http://www.testbreath.com/resources/Comparison%20of%20Tests%20Used.pd">http://www.testbreath.com/resources/Comparison%20of%20Tests%20Used.pd</a> f
- 4. Sandberg A. 2011: Assessing Recent Smoking Status by Measuring Exhaled Carbon Monoxide Levels
  - http://journals.plos.org/plosone/article?id=10.1371/journal.pone.0028864
- 5. Chatkin G. et al, 2010: Evaluation of the exhaled carbon monoxide levels in smokers with COPD <a href="http://www.scielo.br/scielo.php?pid=S1806-37132010000300011&script=sci">http://www.scielo.br/scielo.php?pid=S1806-37132010000300011&script=sci</a> arttext&tlng=en





# breath analysis is the new blood test

### **Annex A**



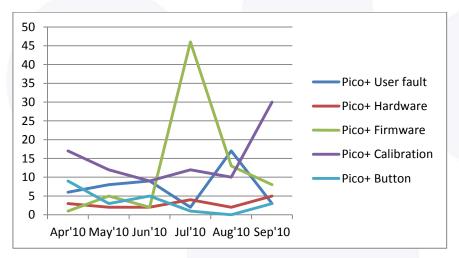
2010

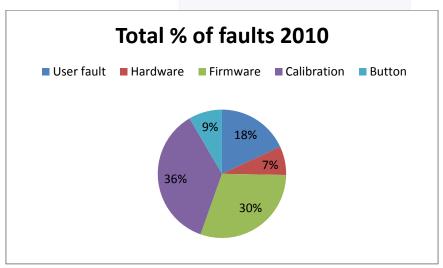
Apr'10 May'10 Jun'10 Jul'10 Aug'10 Sep'10

Pico+				
User fault	Hardware	Firmware	Calibration	Button
6	3	1	17	9
8	2	5	12	3
9	2	2	9	5
2	4	46	12	1
17	2	13	10	0
3	5	8	30	3

Pico+User faultHardwareFirmwareCalibrationButton4518759021

Total







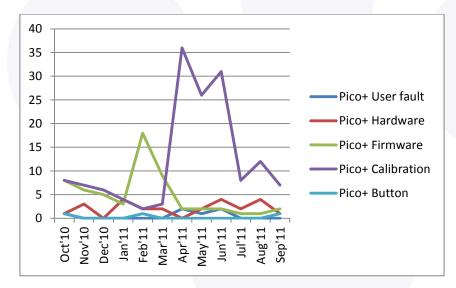
www.bedfont.com

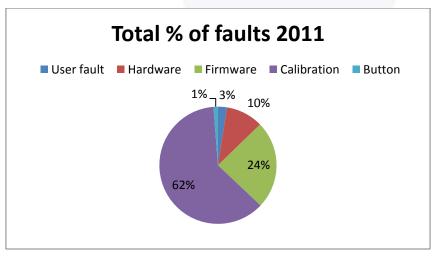
	User fault	
Oct'10	1	
Nov'10	0	
Dec'10	0	
Jan'11	0	
Feb'11	0	
Mar'11	0	
Apr'11	2	
May'11	1	
Jun'11	2	
Jul'11	0	
Aug'11	0	
Sep'11	0	

Pico+				
User fault	Hardware	Firmware	Calibration	Button
1	1	8	8	1
0	3	6	7	0
0	0	5	6	0
0	4	3	4	0
0	2	18	2	1
0	2	9	3	0
2	0	2	36	0
1	2	2	26	0
2	4	2	31	0
0	2	1	8	0
0	4	1	12	0
0	1	2	7	1

Total

Pico+				
User fault	Hardware	Firmware	Calibration	Button
6	25	59	150	3





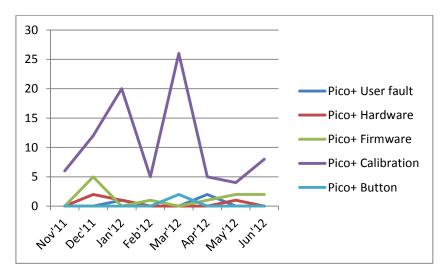
2012

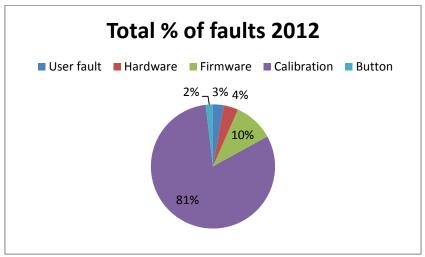
Nov'11 Dec'11 Jan'12 Feb'12 Mar'12 Apr'12 May'12 Jun'12

Pico+				
User fault	Hardware	Firmware	Calibration	Button
0	0	0	6	0
0	2	5	12	0
1	1	0	20	0
0	0	1	5	0
0	0	0	26	2
2	0	1	5	0
0	1	2	4	0
0	0	2	8	0

Pico+				
User fault	Hardware	Firmware	Calibration	Button
3	4	11	86	2

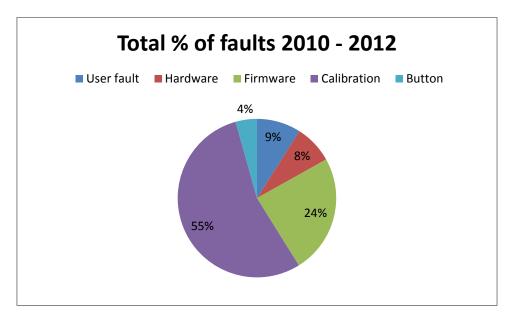
Total





# Total faults from April 2010 - June 2012

Pico+User faultHardwareFirmwareCalibrationButtonTotal544714532626



# Key

**Firmware** - fault found with firmware on device **Hardware** - fault found with hardware on device

Calibration - unit miss-calibrated by user

**User Fault** - fault found relating to customer misuse other than miss-calibration